Fiera Milano Results as of 31 December 2023

13 March 2024

FIERA MILANO

TODAY'S SPEAKERS



Francesco Conci	Massimo De Tullio	Vincenzo Cecere
CEO	CFO	HEAD OF IR &
& GENERAL MANAGER		SUSTAINABILITY
> 20 years in Fiera Milano	6 years in Fiera Milano	2 year in Fiera Milano
 Relevant experience: CEO and General Manager of Fiera Milano Congressi, Marketing Director of Fiera Milano 	 Relevant experience: Group Planning & Control Director at Fiera Milano, CFO at Fiat Chrysler Automobiles UK and Belgium 	 Relevant experience: Investor Relations & ESG Manager at Cerved Group, M&A and Equity Capital Markets Associate at Mediobanca



AGENDA

Executive summary: a year of strong growth exceeding expectations

Business review

Financial update

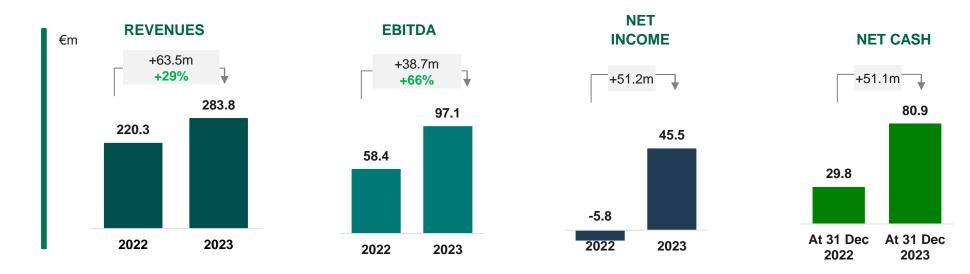
ESG commitment

Appendix

EXECUTIVE SUMMARY: a year of strong growth...

STRONG SET OF OPERARTIVE RESULTS

- 73 exhibitions (44 in Italy and 29 abroad; 43 owned and 30 hosted)
- 132 congresses (of which 55 with related exhibition area)
- 1,882,180 sqm occupied (1,292,070 sqm Italy, 501,240 sqm abroad and 88,870 sqm congresses with related exhibition area)



OUTSTANDING 2023 GROWTH

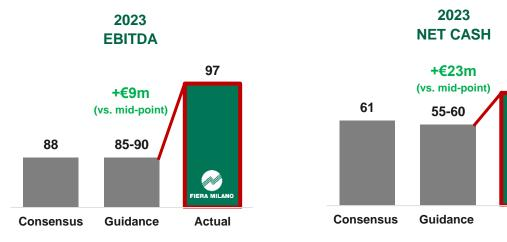
KEY MESSAGES

- Double digit growth for Revenues (+29%) and EBITDA (+66%) compared to 2022
- **Record-breaking Net Income** of €45.5 (+ €51m increase compared to 2022)
- High cash generation of €51m at year-end, leaving room for dividends and M&A
- Proposal of €0.14 dividend per share (Shareholders' Meeting on 23 April 2024)

...exceeding expectations







- Surpassed previous Revenue guidance of approximately €7 million, primarily driven by a very strong Q4 performance of HOST, EICMA, and the ECTRIMS congress (multiple sclerosis related congress)
- Exceeded previous EBITDA guidance by approx. €9 million, primarily due to the higher Revenue contribution, cost-saving initiatives, and improved performance in China
- Outperformed previous Net Cash guidance by €23 million, mainly attributable to the higher EBITDA contribution and improved net working capital dynamics

81

IERA MILA

Actual

...confidence on 2024 ahead of 2024-2027 Strategic Plan launch

2024 PREVIEW

- Building on strong 2023 results and positive feedback from planned 2024 events, we are optimistic about our financial outlook for the current year. Despite the less favorable calendar seasonality of even years, we expect EBITDA to range between €65 -75m by 31 December 2024
- 2024 will see the return of the major itinerant event CPHI (> 100k sqm expected; twice the size of the last edition), confirming Fiera Milano's ability to attract large international events and the biennial MCE Mostra Convegno
 Expocomfort (> 80k sqm expected)

NEW STRATEGIC PLAN 2024-2027 ON APRIL 8TH

The upcoming **Strategic Plan 2024-2027** presentation on 8 April 2024, will be a pivotal moment to **articulate Fiera Milano medium-to-long-term strategic vision** and outline **development initiatives** for the coming years

...with ESG always at the top of the agenda

BUILDING MOMENTUM WITH ESG AT THE FOREFRONT

- Defined a **new Sustainability Plan**, integrated in the Strategic Plan 2024-2027
- Established quantitative GHG reduction targets for 2027 and 2030 in the Decarbonization Plan 2030
- Expansion of the photovoltaic system (26k panels) with the aim of reaching a capacity of 17 MWp by 2024 (generating 20-25% energy purchasing from renewable sources)
- Approved the new Sustainability Report 2023 (to be released on 29 March 2024)
- Fiera Milano awarded with the "Sustainability Award Top ESG score"



AGENDA

Executive summary: a year of strong growth exceeding expectations

Business review

Financial update

ESG commitment

Appendix

SUMMARY OF DIVISIONAL RESULTS

ITALIAN EXHIBITION BUSINESS

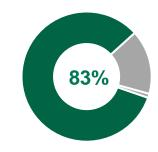
	2019	2020	2021	2022	2023
REVENUES¹ (€m)	246.4	70.0	103.0	176.8	241.3
EBITDA (€m)	91.4	11.3	61.4	44.5	79.7
SQUARE METERS (k sqm)	1,462	343	593	1,149	1,292

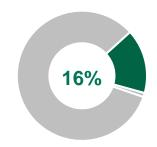
CONGRESSES

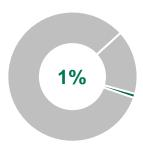
CONGRESSES					Allianz (1) MICo
	2019	2020	2021	2022	2023
REVENUES ¹ (€m)	39.7	5.7	23.0	43.3	47.0
EBITDA (€m)	11.3	0.0	15.4	13.5	13.4
SQUARE METERS (k sqm)	72	8	50	90	88

	FOREIGN EXHIBITIONS BUSINESS 🛛 🐼 🚝 📚 🊝				
	2019	2020	2021	2022	2023
REVENUES (€m)	4.3	1.2	0.2	8.7	3.9
EBITDA (€m)	3.3	(0.8)	0.3	0.3	4.0
SQUARE METERS (k sqm)	511	287	310	175	501

2023 GROUP'S REVENUES %

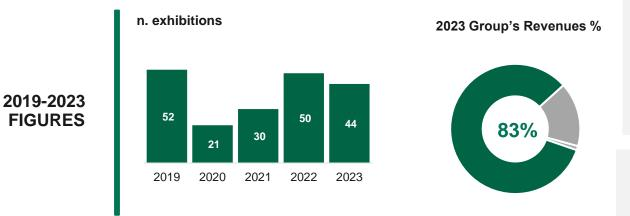






ITALIAN EXHIBITION BUSINESS: STRONG PERFORMANCE AND POSITIVE CALENDAR EFFECT

	2019	2020	2021	2022	2023
REVENUES¹ (€m)	246.4	70.0	103.0	176.8	241.3
EBITDA (€m)	91.4	11.3	61.4	44.5	79.7
SQUARE METERS (k sqm)	1,462	343	593	1,149	1,292





1) Gross Revenues before intercompanies

>2.8M

VISITORS

- Revenues up to €241.3m in 2023 (+€64.5m vs. 2022; +36% growth)
- Reached 98% of 2019 pre-pandemic levels
- Growth driven by a favorable trade fair calendar (biennial Host with 128k smq, multi-year ITMA with 122k sqm, Plast with 49k smq) and a strong performance of fashion events (Milano Unica, LineaPelle, The Micam, HOMI Fashion&Jewels)
- Increase in net occupied areas (+12% vs 2022) and higher service sales strongly contributed to revenue growth
- New exhibition launched (GEE-Global Elevator Exhibition;7k sqm) and new exhibition hosted (ISSA Pulire;14k sqm)

- EBITDA up to €79.7m in 2023 (+€35.1m vs. 2022; +79% growth) tracking revenue growth
- Positive impact from Fiere di Parma subsidiary (equity method accounted; > €1m EBITDA contribution)
- Partially offset by higher costs: energy (+c.€5m vs.2022), one-off personnel costs related to reorganization (+€3m vs.2022)

NEW EXHIBITION FORMATS: MIBA - SYNERGISTIC SUPPLY CHAIN ALLIANCES





- New exhibition formats that bring together entire supply chains in the same event with the aim of creating synergies between operators
- Exhibitors and visitors meet complementary production ecosystems
- New exhibition model that acts as a business multiplier

GLOBAL ELEVATOR

EXHIBITION

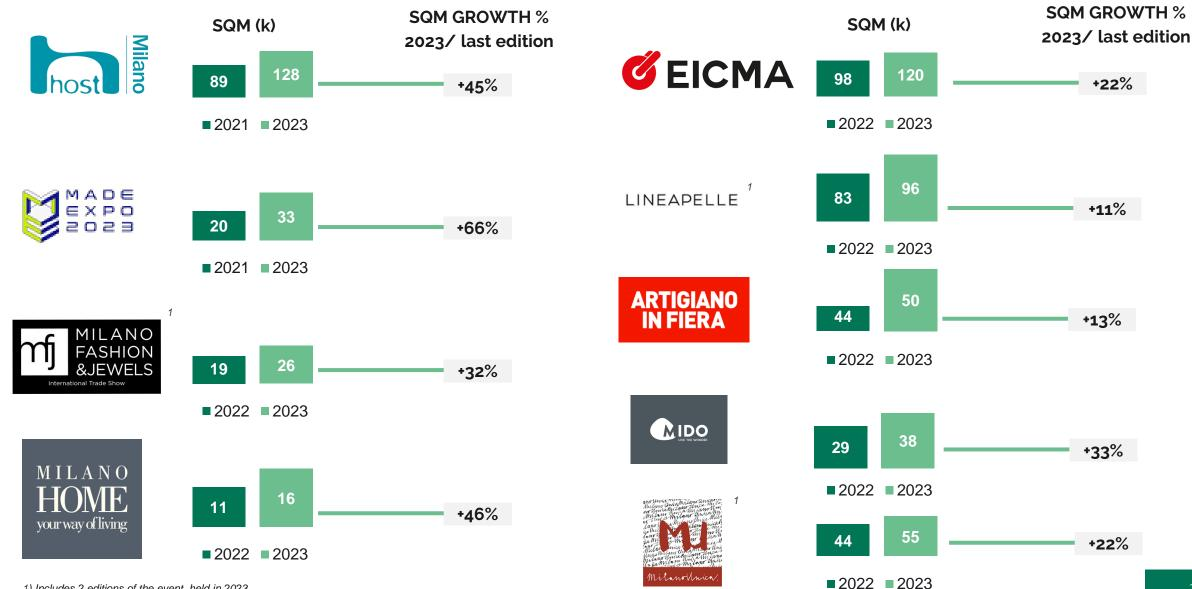
MILANO

	INDUSTRY	<u>SQM</u>	EXHIBITORS	NEW EVENT
GEE [*]	Vertical transport	7k	120	
MADE	Building/ Construction	33k	645	GEE
SBE	Building automation	3k	70	
Sicurezza	Security	17k	205	

- GEE is the new event on elevators and escalators launched by Fiera Milano in nov-2023
- 7k sqm and 130 visitors

*1st edition

ITALIAN EXHIBITION BUSINESS: FIERA MILANO 2023 SQM GROWTH CHAMPIONS

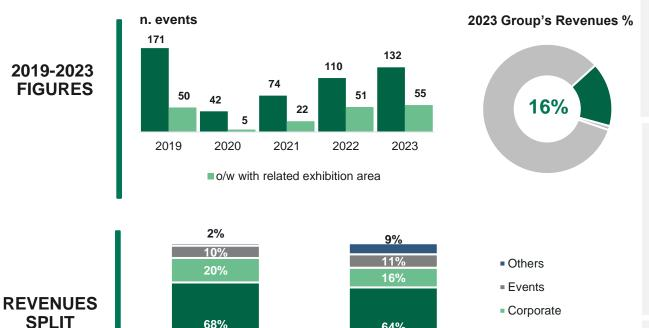


1) Includes 2 editions of the event held in 2023

CONGRESSES: RECORD-BREAKING YEAR FOR REVENUES



	2019	2020	2021	2022	2023
REVENUES¹ (€m)	39.7	5.7	23.0	43.3	47.0
EBITDA (€m)	11.3	0.0	15.4	13.5	13.4
SQUARE METERS (k sqm)	72	8	50	90	88



64%

2023

Associative

68%

2022

1) Gross Revenues before intercompanies

Pre-Covid levels exceeded for both Revenues and EBITDA, ahead of what was expected when defining the CONN.E.C.T. 2025 Plan

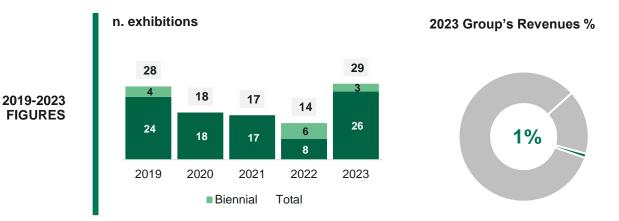
- Services as the major revenue source for Allianz MiCo while area revenues growing faster on top 10 congresses
- Revenues of €47.0m in 2023, up €3.7m from 2022 (+8.5% growth)
- Increase mainly due to major medical congresses such as ERS (Respiratory), EULAR (Rheumatology), EAU (Urology), ECTRIMS (Multiple Sclerosis), ERA (Renal), also driven by corporate conventions, including the Allianz Bank Convention, and new sports (fencing and padel) and fashion events
- EBITDA reached €13.4m in 2023, down by -0.6% despite revenue growth mainly due to higher venue costs, energy prices, and security costs
- Worth noting the different calendar in 2023 with the absence of events that took place in 2022 instead such as EADV (Dermatology and Venereology), ESCRS (Cataract and Refractive Surgeons), ESHRE (Human Reproduction and Embryology)
- Managing the new congress venue in Torino from 2027

12

FOREIGN EXHIBITION BUSINESS: STRONG REBOUND OF THE OPERATIONS IN CHINA



	2019	2020	2021	2022	2023
REVENUES (€m)	4.3	1.2	0.2	8.7	3.9
EBITDA (€m)	3.3	(0.8)	0.3	0.3	4.0
SQUARE METERS (k sqm)	511	287	310	175	501



n. exhibitions

	2019	2020	2021	2022	2023
*1	22	17	17	4	23
	5	-	-	8	4
BREAKDOWN	1	1		1	1
(C)	-	-	-	1	1

- Brazil & South Africa operations are fully consolidated, enhancing both the Group's revenues and EBITDA
- China and Singapore are equity method accounted, thereby contributing to Group's EBITDA only
- N. of foreign exhibitions more than doubled in 2023 (n.29) compared to 2022 (n.14), following complete re-launching of the business in China
- Revenues stood at €3.9m in 2023 (not including China and Singapore, accounted at EBITDA level only), down €4.8m compared to 2022
- Decrease primarily due to less favourable Brazilian odd-year calendar effect with the absence of biennial events Fesqua, ReaTech, and Ebrats
- Partially offset by the very positive performances from Exposec Brasil (12k sqm) and the ICTAF 2023 (3.9k smq), the South Africa leading contemporary art exhibition
- **EBITDA up to €4.0m** in 2023 (+€3.7m vs. 2022)
- EBITDA increase mainly due to the strong performance of the joint venture with Deutsche Messe AG in China (23 exhibitions in 2023 vs 4 in 2022)
- Partially offset by the absence in 2023 of the biennial events Fesqua and Fisp in Brazil, present in even years

FIERA MILANO BRASIL LAUNCHING TWO NEW EVENTS TO ENRICH ITS PORTFOLIO



FRUIT ATTRACTION SÃO PAUL

- Fiera Milano and IFEMA Madrid start the internationalization process in Brazil of «Fruit Attraction», the leading professional fair in Europe for the marketing of fruit and vegetables
- 1st edition in Brazil at the São Paulo Expo & Convention Centre: from 16 to 18 April 2024
- Exhibition area: 9,000 sqm
- # exhibitors: 200

E-SQUADRIA

- Fiera Milano Brasil and Nurnberg Messe bring a new event to life in the windows, doors, and curtain wall sector
- 1st edition in Brazil at the São Paulo Expo & Convention Center in 2024
- Co-location with Glass South America (organized by Nurnberg Messe)





AGENDA

Executive summary: a year of strong growth exceeding expectations

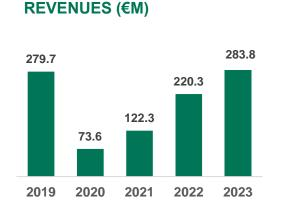
Business review

Financial update

ESG commitment

Appendix

A WELL CONSOLIDATED POST-PANDEMIC RECOVERY. GUIDANCE 2022 AND 2023 EXCEEDED



SQUARE METERS (k) (ITALY)

593

2021

342

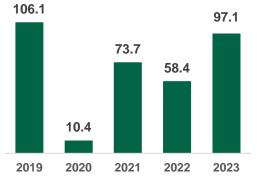
2020

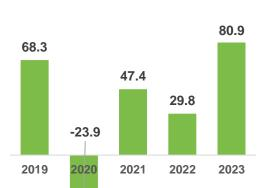
1,462

2019

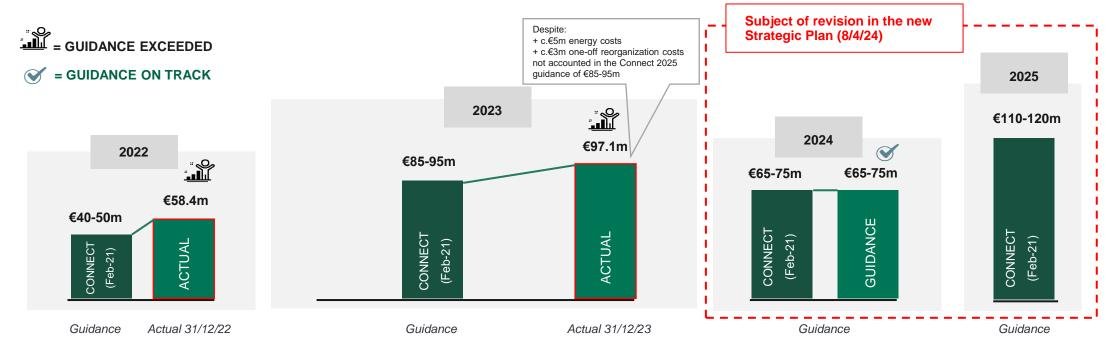


NET FINANCIAL AVAILABILITY (€M)





EBITDA ACTUAL RESULTS COMPARED TO GUIDANCE



1,292

2023

1,149

2022

INCOME STATEMENT

INCOME STATEMENT (€m)	2019	2020	2021	2022	2023
Revenues from sales and services	279.7	73.6	122.3	220.3	283.8
Cost of materials	2.5	1.6	1.7	4.1	3.8
Cost of services	121.2	45.5	71.2	110.2	134.5
Costs for use of third-party assets	0.5	0.5	0.5	1.2	0.7
Personnel costs	47.4	31.9	40.7	44.4	52.2
Other operating expenses	4.8	2.5	2.8	3.9	5.0
Total operating costs	176.4	81.9	117.0	163.8	196.1
Other income	2.4	16.9	73.1	4.1	5.4
Results of equity-accounted companies and JV	3.8	0.5	1.2	0.5	6.9
Impairment of receivables and other accruals	3.5	(1.3)	5.9	2.7	2.9
EBITDA post IFRS 16	106.1	10.4	73.7	58.4	97.1
Depreciation and amortisation	45.2	44.8	45.2	47.9	51.5
Adjustments to asset values	1.3	0.0	0.0	1.3	0.8
EBIT	59.6	(34.3)	28.5	9.2	44.8
Financial income/(expenses)	(13.4)	(12.7)	(13.4)	(12.9)	(8.8)
Profit/(loss) before income tax	46.2	(47.0)	15.1	(3.7)	36.0
Income taxes	1.9	(12.9)	(24.4)	2.1	7.0
Profit/(loss) (continuing operations)	34.3	(34.2)	39.5	(5.8)	29.0
Profit/(loss) (discontinued operations)	0.0	0.0	4.6	0.0	16.5
Profit/(loss)	34.3	(34.2)	44.1	(5.8)	45.5
- o/w attributable to the controlling entity	34.4	(33.9)	44.4	(5.6)	45.5
- o/w attributable to non-controlling interests	(0.1)	(0.2)	(0.3)	(0.2)	0.0

REVENUES 2023 of €283.8m:

- + €63.5m vs 2022 (+28.8% growth YoY)
- +€4.1m vs 2019 (+1.5% growth vs pre-pandemic)

Key Growth drivers:

- Positive calendar effect: presence of biennial HOST and multi-annual ITMA and Plast exhibitions
- Good general performance: annual events of the fashion industry (Milano Unica, LineaPelle and HOMI Fashion & Jewels) and multi-annual events (ITMA, Plast)
- Increase in the sale of services
- Growing congress activity: mainly for the EULAR (Rheumatology) and EAU (Urology) medical-scientific congresses
- Positive result of equity method accounted companies: Deutsche Messe JV in China and Fiere di Parma contribution

EBITDA 2023 of €97.1.m:

- + €38.7m vs 2022 (+66.3% growth YoY)
- 34.2% EBITDA Margin

Key trends:

- Better performance (following Revenues positive trend) and more favorable mix of events on the calendar
- Positive result of equity method accounted companies: Deutsche Messe AG JV in China (above pre-covid performance levels) and of Fiere di Parma
- Higher structural and operating costs: mainly due to the increase in electricity prices and higher one-off personnel costs related to company reorganization

Financial management: positive change mainly resulting from the higher income relating to the use of liquidity, as well as the improvement in the fair value of the units in ESG mutual funds.

Net result for the period from continuing operations amounts to €29.0m (up by €34.7m compared to €5.8m loss in 2022), while net result for the period from discontinued operations amounts €16.5m and is referring to the higher values that emerged with the transfer of the business unit relating to the "Tuttofood" event relating to the acquisition of 18.5% of Fiere di Parma. Consolidated Net result presents a profit of €45.5m compared to a loss of €5.8 m in 2022

BALANCE SHEET & CASH FLOW

1

2

	BALANCE SHEET (€m)	2019	2020	2021	2022	2023
	Goodwill	95.0	95.0	95.0	95.0	95.0
	Intangible assets with a finite useful life	14.6	17.0	18.5	15.2	12.2
	Right-of-use assets	469.6	431.7	392.5	367.5	362.0
	Tangible fixed assets	9.2	7.0	5.8	5.0	11.5
	Other non-current financial assets	0.0	0.0	0.1	2.4	1.1
	Other non-current assets	34.1	43.0	61.8	74.3	90.4
Α	Non-current assets	622.5	593.8	573.7	559.4	572.2
	Inventory and contracts in progress	2.2	5.6	3.3	3.1	2.3
	Trade and other receivables	40.4	26.7	31.1	33.4	40.6
	Other current activities	0.0	0.0	0.0	0.0	0.0
В	Current assets	42.6	32.2	34.4	36.5	42.8
	Trade payables	41.9	19.9	50.6	50.3	65.3
	Payments received on account	49.2	30.6	35.9	29.9	39.8
	Tax liabilities	2.9	3.9	5.0	2.6	2.9
	Provisions for risks and charges and other current liabilities	36.1	13.4	29.2	26.2	33.0
С	Current liabilities	130.3	67,7	120,6	109.0	141.0
D	Net working capital (B - C)	(87.7)	(35.4)	(86.2)	(72.4)	(98.2)
Е	Gross capital employed (A + D)	534.7	558.4	487.5	487.0	474.0
	Employee benefit provisions	9.9	10.1	9.5	7.8	7.5
	Provisions for risks and charges and other non-current liabilities	11.9	11.7	4.4	4.2	3.8
F	Non-current liabilities	21.9	21.7	13.9	12.0	11.2
G	NET CAPITAL EMPLOYED cont. operations (E - F)	513.0	536.7	473.6	475.0	462.8
Н	NET CAPITAL EMPLOYED assets held for sale	0.0	0.0	0.0	(1.8)	0.0
	TOTAL NET CAPITAL EMPLOYED (G + H)	512.9	536.7	473.6	473.2	462.8
	covered by:					
	Equity attributable to the Group	107.3	62.9	108.3	105.7	147.9
	Non-controlling interests	0.6	0.3	0.7	0.5	0.5
1	Total equity	107.9	63.2	109.0	106.2	148.4
	Cash & cash equivalents	(68.0)	(20.4)	(148.3)	(82.0)	(99.8)
	Current financial (assets)/liabilities	33.7	93.1	44.1	41.3	43.3
	Non-current financial (assets)/liabilities	439.3	400.8	468.8	409.4	370.9
	Net financial debt/(Cash) from continuing operations	405.1	473.4	364.7	368.8	314.4
	Net financial debt/(Cash) of assets held for sale	0.0	0.0	0.0	(1.8)	0.0
L	Net financial debt/(Cash) post IFRS16	405.1	473.4	364.6	367.0	314.4
_	EQUITY AND NET FINANCIAL DEBT (I + L)	512.9	536.7	473.6	473.2	462.8
	Net Financial Debt/(Cash) pre IFRS16	(68.3)	23.9	(47.2)	(29.8)	(80.9)

The increase mainly refers to "Other non-current assets" following the purchase of a stake equal to 18.5% of the share capital of Fiere di Parma SpA. This effect was almost totally offset by the decrease in receivables from the Parent Company for tax consolidation, as well as from the decrease in the Right of use assets

• Net Working Capital goes from €(72.4)m at 31/12/2022 to €(98.2)m at 31/12/2023

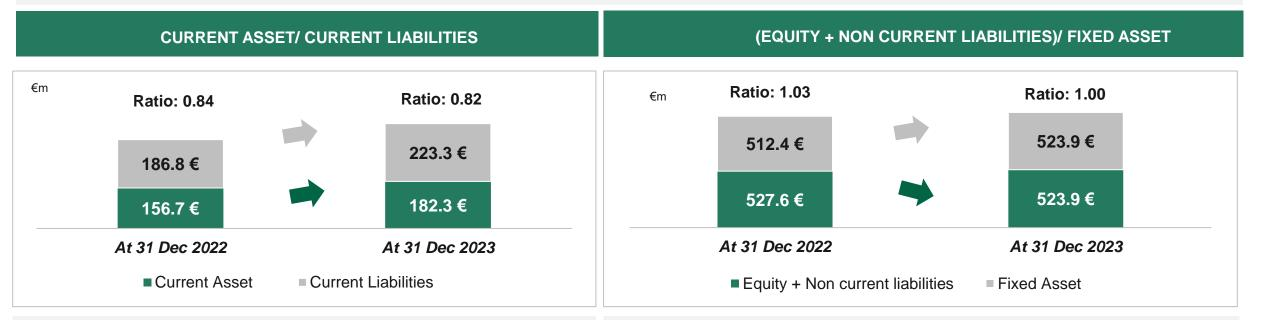
The increase in liquidity of €25.8m is mainly due to the dynamics of advances and the increase in debt to suppliers following the concentration of events and conferences held at the end of the year

Net Financial Debt (pre-IFRS16) goes from a net cash availability of €29.8m at 31/12/2022 to an availability of €80.9m at 31/12/2023, resulting in a Free Cash Flow generation of €51.1m

CASH FLOW (€n	CASH FLOW (€m)		
EBITDA post IFR	S16	97.1	
IFRS16 cash out ((rents)	(55.4)	
△ Net Working Ca	pital	25.8	
Capex (digital, cyt	per-security and IT)	(11.4)	
Operating Cash I	Flow	55.9	
Cash Interests & I	Income	1.9	
Other		(6.8)	
Free Cash Flow		51.1	
Net Cash 31-12-22 29.8	Free Cash Flow	Net Cash 31-12-23 80.9	
23.0	51.1		

EXCELLENT FINANCIAL STABILITY

Fiera Milano achieved an excellent financial stability, transforming the Covid-19 emergency into an opportunity to reorganize its financial structure



- Current Assets (Cash and cash equivalents, Current financial assets, Trade receivables, Suspended costs): increasing liquidity, increase in trade receivables
- Current liabilities (portion of short-term loans, Debt to Fondazione FM, Other financial liabilities, Portion of short-term lease liabilities, Trade payables, Advances, Provisions for risks and charges, Tax payables, Other current liabilities): increase mainly due to higher advances and to the increase in trade payables
- Equity + Non-current liabilities (Shareholders' equity, Bank loans, Lease Liabilities, Personnel provisions, Provisions for risks and charges, Deferred tax liabilities): shareholders' equity increased due to positive 2023 result, while noncurrent liabilities decreased due to loan repayments (Carige full repayment in March and start of payment of CDP and pool banks loans)
- Fixed Assets (Tangible fixed assets, Goodwill, Intangible fixed assets, Right to use leased assets, Investments valued at equity): Fiere di Parma stake inclusion in the Group's fixed asset



AGENDA

Executive summary: a year of strong growth exceeding expectations

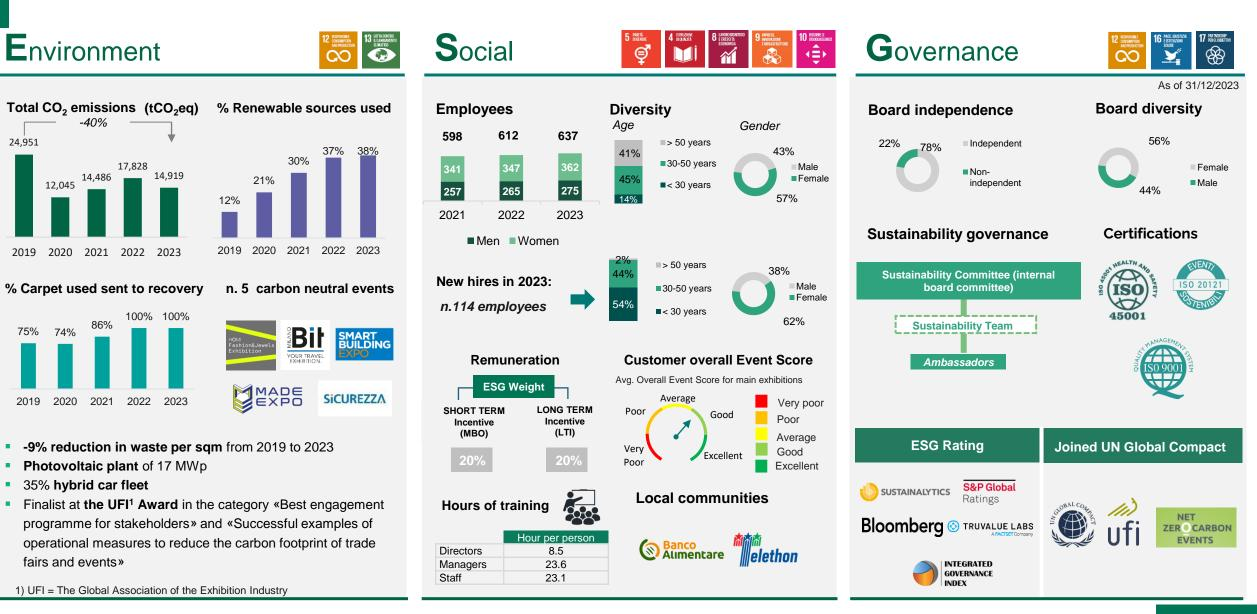
Business review

Financial update

ESG commitment

Appendix

FIERA MILANO ESG SCORECARD

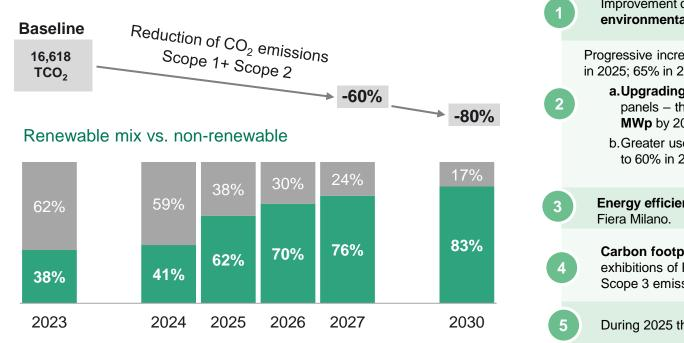


THE NEW DECARBONIZATION PLAN TO 2030

• Fiera Milano Group made a commitment in its strategic guidelines to constantly contain emissions into the atmosphere, defining targets for the reduction of CO₂ emissions which have been formalized in the medium and long-term Decarbonization Plan of Fiera Milano

• With the definition of the new **Decarbonization Plan 2030**, the Fiera Milano Group wants to set the target of **reducing its GHG Scope 1 + Scope 2** (market based) emissions by at least 60% by 2027 and 80% by 2030 compared to the 2023 baseline

• The decarbonization targets described above will be achieved mainly through the following **areas of intervention**:



AREA OF INTERVENTIONS

Improvement of environmental management controls and processes by obtaining **ISO 14001** environmental certification by 31/12/2024.

Progressive increase in the **share of energy deriving from renewable sources**: at least 40% in 2024; 60% in 2025; 65% in 2026 and 70% in 2027, achievable through:

- a.Upgrading of the photovoltaic system on the roofs of the Rho exhibition center (26,000 photovoltaic panels the largest rooftop photovoltaic system in Europe) with the aim of reaching a capacity of 17 MWp by 2024, in order to constantly contribute to c. 25-28% of Fiera Milano's energy needs
- b.Greater use of electricity purchases through **Guarantee of Origin** (GO), moving from c. 20% in 2023 to 60% in 2027 of green purchases certified at origin at a Group level.

Energy efficiency interventions through the creation of a **single cooling system** by 2030 by Fondazione Fiera Milano.

Carbon footprint measurement with **LCA (Life Cycle Assessment)** methodology of the main exhibitions of Fiera Milano to start mapping - at individual event level - of the Scope 1, Scope 2 and Scope 3 emission sources and implement specific efficiency actions.

During 2025 the Fiera Milano Group will start measuring Scope 3 GHG emissions at Group level.

THE DACARBONIZATION PLAN



EMPOWERING THE LARGEST ROOFTOP PHOTOVOLTAIC SYSTEM IN EUROPE

- Thanks to the collaboration between the Fondazione Fiera Milano and A2A through the creation of Fair-Renew, Fiera Milano was able to increase its environmental commitment by transforming the roofs of the Rho exhibition center into a clean energy power plant. Between 2021 and 2022, a massive photovoltaic system was inaugurated by Fair-Renew, with a power of 8.2 MWp, equipped with approximately 26,000 solar panels. This initiative now meets approximately 20% of Fiera Milano's energy needs, establishing itself as a symbol of ecosustainable progress
- In response to the challenge of increasing energy costs, an ambitious expansion of the photovoltaic system was launched in the first half of 2023. This expansion project took advantage of every available space, from the roofs of the exhibition pavilions to the new Cargo 2 warehouse and the multi-storey car parks. 2023 marked the second phase of this journey towards sustainability, with the addition of 3.9 MWp of power, extending green energy to Halls 2-4, the roof of Cargo 2 warehouse and the PM1 and PM2 car parks.
- Looking to the future with determination, thanks to the continuous support of Fondazione Fiera Milano and A2A, 2024 will see the realization of the **third phase of expansion**, with a further addition of 3.9 MWp. This development will bring the total capacity to approximately 17 MWp, consolidating Fiera Milano's role as guardian of one of the **largest rooftop photovoltaic systems in Europe**.
- The project is part of the broader Group **Decarbonization Plan** to 2030.

SUTSAINABILITY AWARDS AND RECOGNITIONS



- In 2023 Fiera Milano was awarded by ELITE (Borsa Italiana), Kon Group, Forbes, Azimut and ALTIS with the "Sustainability Award Top ESG score" recognition.
- The Group obtained the highest ESG (Environment, Social, Governance) compared to all Italian score participating companies with a turnover of less than Euro 250 million, recording a remarkable performance on the environmental and social pillars as well as good sustainability governance and strong focus on the circular economy, the fight against climate change and support for local communities.

Ufi AWARDS SUSTAINABLE DEVELOPMENT 2023 AWARD

- For the second year in a row, Fiera Milano confirmed itself on the podium of the UFI Sustainable Development Award 2023 ("Best engagement program for stakeholders"), with the innovative offer of sustainable stand-fittings deriving from recycled carpet that was developed by Fiera Milano Nolostand, in partnership with Montecolino S.p.A.
- A circular economy initiative that confirms Fiera Milano's role as a promoter of the sustainable development of the business along the entire value chain.

Ufi AWARDS 2023 OPERATIONS & SERVICES AWARD

- For the first year Fiera Milano positioned itself on the podium of the UFI Operations & Services Award 2023 ("Successful examples of operational measures to reduce the carbon footprint of trade fairs and events"), with the project of measuring the carbon footprint generated by its events, according to the LCA (Life Cycle Assessment) methodology.
- Fiera Milano, in line with the Group sustainability plan and its mission, has started a process of measuring the carbon footprint generated by its events, with the aim of reaching the complete decarbonization of exhibitions by 2050.



AGENDA

Executive summary: a year of strong growth exceeding expectations

Business review

Financial update

ESG commitment

Appendix

ITALIAN EXHIBITIONS

Italian Exhibitions	Net squar	square meters	
Italian Exhibitions	2022	2023	
Directly Organized			
- Bit (A)	15,610	16,165	
- HOMI (A)	10,955	16,010	
- HOMI Fashion&Jewels (I semester) (A)	9,400	12,630	
- HOMI Fashion&Jewels (II semester) (A)	9,870	12,850	
- Miart (A)	8,145	8,930	
- Milan Games Week (A)	30,000	33,930	
- Promotion Trade Exhibition (A)	3,520	2,925	
- Salone del Franchising (A)	-	3,770	
- Sposaltalia (A)	7,445	8,410	
- Chibimart estate (A)	2,765	a)	
- HOMI indipendet (A)	5,275	a)	
- Global Elevator Exhibition* (B)	-	7,040	
- Host (B)	-	128,350	
- Made Expo (B)	-	32,545	
- Sicurezza (B)	-	17,260	
- Smart Building Expo (B)	-	4,935	
- Transpotec & Logitec (B)	52,880	-	
- NME (B)	10,275	-	
- Print4all (M)	11,960	-	
- Expodetergo (M)	16,595	-	
Total Directly Organized	194,695	305,750	
Hosted			
- Artigiano in Fiera (A)	44,015	49,715	
- Eicma Moto (A)	98,415	119,600	
- Fa la cosa giusta (A)	12,000	6,110	
- Filo (I semester) (A)	1,810	1,385	
- Filo (II semester) (A)	2,505	2,780	
- LineaPelle (I semester) (A)	38,635	44,020	
- LineaPelle (II semester) (A)	43,900	47,570	
- Mido (A)	28,505	37,980	
- Milano Auto Classica (A)	24,150	24,105	
- Milano Unica (fall) (A)	25,045	29,075	
- Milano Unica (spring) (A)	18,850	24,520	
- Mipel (March) (A)	3,200	4,420	
- Mipel (September) (A)	4,160	4,440	
- My Plant & Garden (A)	23,640	25,360	
- I Saloni (A)	204,240	171,075	
- Simac Tanning-Tech (A)	13,530	14,565	
- The Micam (fall) (A)	37,125	35,880	
- The Micam (spring) (A)	30,165	35,100	
- The ONE Milano (February) (A)	3,715	3,710	
- Viscom (A)	8,490	9,855	
- Enci Winner (A)	2,720	a)	
- Smau (A)	2,125	a)	
- The One Milano (September) (A)	220	a)	
- Expoferroviaria (B)	-	7,245	
- ISSA Pulire* (B)	-	13,980	
- Lamiera (B)	18,990	18,395	
- Made in Steel (B)	-	16,380	

- Tuttofood powered by Cibus** (B)	-	59,660
- Vitrum (B)	-	8,455
- It's Elettrica (B)	4,000	-
- Mostra Convegno Expocomfort (B)	77,740	-
- Simei (B)	28,600	-
- Venditalia (B)	14,015	-
- Xylexpo (B)	18,995	-
- Bimu (B)	28,585	-
- ITMA (M)	-	121,950
- Plast (M)	-	48,990
- Gastech (M)	30,880	-
Greenplast (M)	5,140	-
- Intralogistica (M)	3,575	-
- Ipack-Ima (M)	52,475	-
Total Hosted	954,155	986,320
Total Italian Exhibitions	1,148,850	1,292,070

- The event took place for the first time
 ** In 2023 the event went from directly organized to hosted
 a) The event did not take place

- (A) = Annual (B) = Biennial
- (M) = Muti-year

FOREIGN EXHIBITIONS

Foreign Exhibitions	Net square meters	
Foreign Exhibitions	2022	2023
China		
- CeMAT Asia Shanghai (A)	a)	39,410
- Chinafloor Domotex Shanghai ° (A)	23,735	69,800
- China International Fastener Show ° (A)	a)	15,255
- China International Stainless Steel Industry Exhibition ° (A)	a)	2,990
- Chengdu International Industry Fair ° (A)	a)	13,590
- Comvac Asia (A)	a)	10,625
- E-Pack Tech Shanghai (A)	a)	455
- GITF International Tour Guangzhou (A)	a)	6,110
- Heavy Machinery Asia (A)	a)	2,000
- Industrial Automation Shanghai ° (A)	a)	33,810
- Industrial Automation Shenzen ° (A)	a)	11,630
- Industrial Automation Robotic Show South China ° (A)	a)	3,800
- International Cold Chain Exhibition ° (A)	a)	595
- ISEE & CEFE Beijing/Hangzhou ° (A)	7,345	9,230
- Laser Fair Shenzen (A)	a)	7,460
- Let China Guangzhou (A)	8,595	14,895
- Metal + Metallurgy (A)	a)	405
- Metalworking and CNC Mach. Tool Shanghai ° (A)	a)	34,565
- Motor Show Chengdu ° (A)	83,875	91,085
- PTC Asia Shanghai (A)	a)	44,380
- Wuhan Motor Show ° (A)	a)	38,335
- ZZILE Zhengzhou (A)	-	5,500
- China Commercial Vehicle Show ° (B)	0	20,000
South Africa		
- Cape Town Art Fair (A)	3,330	3,855
Singapore		
- FIND - Design Fair Asia (A)	2,500	4,470
Brasil		
- Exposec (A)	10,990	12,430
- Reatech (A)	2,170	2,290
- Ecoenergy (A)	270	c)
- Tubotech (B)	925	1,240
- Wire South America (B)	1,575	1,030
- Ebrats (B)	1,340	0
- Fesqua (B)	11,490	0
- Fisp (B)	16,790	0
Total Foreign Exhibitions	174,930	501,240

° The event is organized in partnership a) The event did not take place c) The event became a congress

(A) = Annual

(B) = Biennial

HERA MILANO

CONTACTS:



Investor relations: investor.relations@fieramilano.it Sustainability: sustainability@fieramilano.it



Investor Relations https://investors.fieramilano.it/en Sustainability www.fieramilano.it/en/sustainability.html 2024 Exhibition Calendar

www.fieramilano.it/en/calendario.html

NEXT CORPORATE EVENTS:

8 April 24: approval of the Strategic Plan 2024-2027
23 April 24: Shareholders' Meeting
13 May 24: approval of Q1 24 results
29 July 24: approval of H1 24 results
13 Nov 24: approval of Q3 24 results

Disclaimer



This presentation and any materials distributed in connection herewith (together, the "Presentation") do not constitute or form a part of, and should not be construed as, an offer for sale or subscription of or solicitation of any offer to purchase or subscribe for any securities, and neither this Presentation nor anything contained herein shall form the basis of, or be relied upon in connection with, or act as an inducement to enter into, any contract or commitment whatsoever.

The information contained in this Presentation has not been independently verified and no representation or warranty, express or implied, is made as to, and no reliance should be placed on, the fairness, accuracy, completeness, reasonableness or correctness of the information or opinions contained herein. None of Fiera Milano S.p.A., its subsidiaries or any of their respective employees, advisers, representatives or affiliates shall have any liability whatsoever (in negligence or otherwise) for any loss howsoever arising from any use of this document or its contents or otherwise arising in connection with this Presentation. The information contained in this Presentation is provided as at the date of this Presentation and is subject to change without notice.

Statements made in this Presentation may include forward-looking statements. These statements may be identified by the fact that they use words such as "anticipate", "estimate", "should", "expect", "guidance", "project", "intend", "plan", "believe", and/or other words and terms of similar meaning in connection with, among other things, any discussion of results of operations, financial condition, liquidity, prospects, growth, strategies or developments in the industry in which we operate. Such statements are based on management's current intentions, expectations or beliefs and involve inherent risks, assumptions and uncertainties, including factors that could delay, divert or change any of them. Forward-looking statements contained in this Presentation regarding trends or current activities should not be taken as a representation that such trends or activities will continue in the future. Actual outcomes, results and other future events may differ materially from those expressed or implied by the statements contained herein. Such differences may adversely affect the outcome and financial effects of the plans and events described herein and may result from, among other things, changes in economic, business, competitive, technological, strategic or regulatory factors and other factors affecting the business and operations of the company. Neither Fiera Milano S.p.A. nor any of its affiliates is under any obligation, and each such entity expressly disclaims any such obligation, to update, revise or amend any forward-looking statements, whether as a result of new information, future events or otherwise. You should not place undue reliance on any such forward-looking statements, which speak only as of the date of this Presentation.

It should be noted that past performance is not a guide to future performance. Please also note that interim results are not necessarily indicative of full-year results.